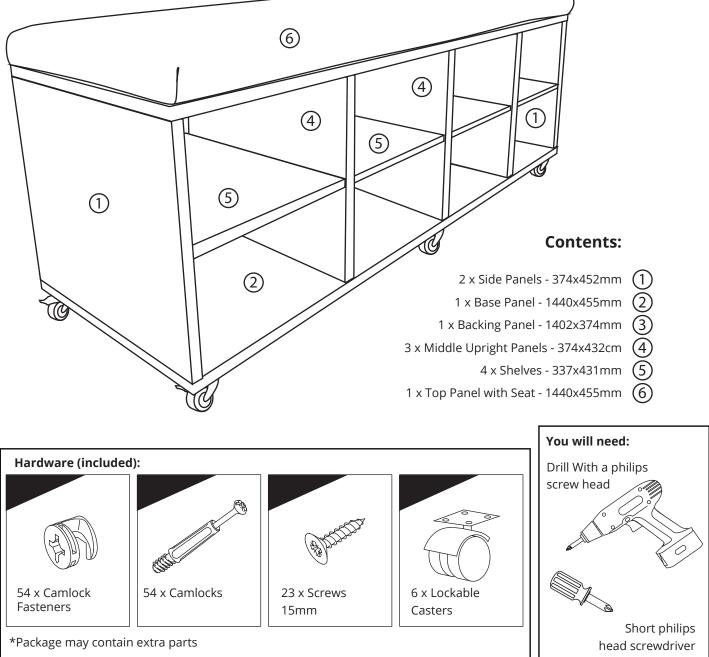


## 8 Bay Mobile Storage Trolley With Seat

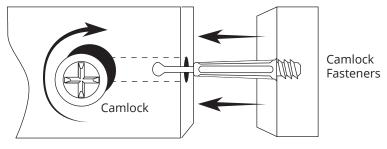
Code: ERMST8



Elizabeth Richards School Supplies PTY LTD Ph: 1300 137 064 E: sales@elizabethrichards.com.au www.elizabethrichards.com.au

## CamLocks

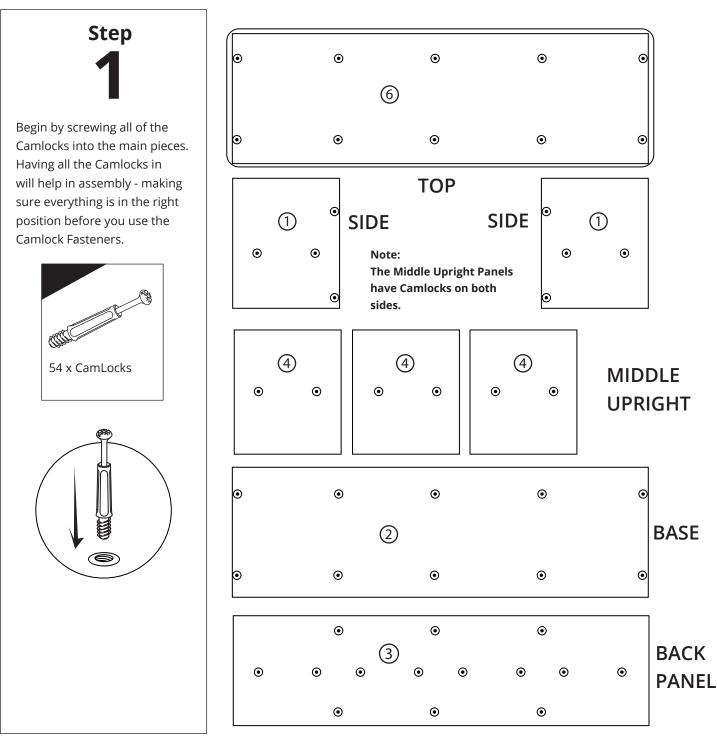
Camlocks create a very simple but strong joint. The Camlock Fastener drills into a pre-made plastic sleeve in the panel. The joining panel will have two holes: one for the Fastener to slide into and another for the Camlock to spin into and lock the tip of the Fastener. The more the Camlock is turned the tighter its grip on the Fastener.



## TIP:

Always place the Camlock with the cross on the outside. If the Fastener doesn't seem to be going in all the way, then the Camlock may need to be turned until it hooks the Fastener Tip.

To start: Unpack contents and lay out on the floor. Identify all the parts and read through instructions to familiarize yourself with the construction process.



Lay the Back Panel ③ on the floor with the Camlocks upright. Carefully assemble the Upright Panels ④ and the Shelves ⑤ onto the Back Panel, starting at one end and adding the next piece to the last. Once all panels are in place, secure with the Camlock Fasteners.

Step

